EFM30 series

30W Ultraminiature Open Frame Switching Power Supplies



As Small as 2.36"W x 3.41"L x 0.93"H (Single Output)

- Universal 90-264VAC Input
- High Efficiency
- Improved EMI Performance
- 3000V Isolation
- Single, Dual and Triple Outputs
- UL60950-1, EN60950-1



Model Number	Output Voltage	Output Amps (max)*2	Load Reg (max)	Ripple & Noise pk-pk	Efficiency typ.
SINGLE OUTPUT					
EFM-0300	3.3 Volts(DC)	7.5Amps	3%	100mV typ.	73%
EFM-0301	5 Volts(DC)	6Amps	2%	70mV typ.	78%
EFM-0302	12 Volts(DC)	2.5Amps	1%	70mV typ.	83%
EFM-0303	15 Volts(DC)	2Amps	1%	70mV typ.	84%
EFM-0305	24 Volts(DC)	1.25Amps	1%	50mV typ.	84%
EFM-0312	48 Volts(DC)	0.63Amps	1%	50mV typ.	85%
DUAL OUTPUT					
EFM-0306	±12 Volts(DC)	±1.25Amps	±3%	±50mV typ.	80%
EFM-0307	±15 Volts(DC)	±1Amps	±3%	±50mV typ.	80%
EFM-0308	5/12 Volts(DC)	3/1.25Amps	±2%/ ±4%	±50mV typ.	74%
TRIPLE OUTPUT					
EFM-0309	5/±12 Volts(DC)	3/±0.63Amps	$0.6\% / \pm 0.5\%$	100mV / ±75mV typ.	74%
EFM-0311	5/±15 Volts(DC)	3/±0.5Amps	0.6% / ±0.5%	100mV / ±75mV typ.	74%

^{*} See Note section on page 3

30W Ultraminiature Open Frame Switching Power Supplies

EFM30 series

INPUT SPECIFICATIONS

Input Voltage Range	90-264 VAC
Frequency Range	47-63 Hz
Inrush Current, typ:	30A@115V, 60A@230V Input *

OUTPUT SPECIFICATIONS

Voltage and Current	See Selection Chart
Load Regulation *3	See Selection Chart
Line Regulation (LL-HL)	±1%, max. (Singles & Duals)
	0.6 / ±0.2%, max. (Triples)
Cross Regulation	
Duals:	±2%. max. (0308: ±2 / ±6%)
Triples:	±3% max.
Preset Accuracy (FL,120VAC)	1% (0308: ±2 / ±5%)
	1 / ±5%
DC Voltage Adjust (typ)	±10% of FS (Primary)
Temperature Coefficient	±0.03%/°C (0-50°C, typ)
Ripple/Noise *1, 4	See Selection Chart
Over Voltage Protection	Latching Auto Recovery *
Current Limit (auto recover)	>110% of FS, Power Limit
Short Circuit Protection	Latching Auto Recovery *
Hold Up Time	20 mS, typ

GENERAL SPECIFICATIONS

Input-Out Isolation (1 min max.)	3KVAC
Efficiency	See Selection Chart
Switching Frequency	65Khz, (fixed, typical)
Safety	UL60950-1, EN60950-1

PHYSICAL SPECIFICATIONS

Size	Singles:	2.36" x 3.41" x 0.93"
	Duals/Triples:	2.36" x 3.94" x 0.93"
Constr	uction	Open Frame
Weight		4.3oz (122g)

ENVIRONMENTAL SPECIFICATIONS

Oper. Temperature (Free Air)	-10 to +70°C with Derate
Storage Temperature	-25 to +71°C *
Relative Humidity	0 to + 95%, non-cond *
EMC	EN55022, class II

Notes:

- 1. All measurements should be made directly at the terminals of the power supply
- 2. Minimum Load is NOT required for proper operation. However, auxiliary outputs should be reduced as a function of primary output minimum load or load reugulation will be higher.
- 3. Load Regulation measured from 20% to full load. All other outputs at nominal load.
- 4. Output noise measured directky at pins at nomimnal load with 0.1uF and 10uF capacitors, pk-pk @ 20MHz bandwidth.

All specifications are typical at nominal input, full load, and 25°C unless otherwise noted

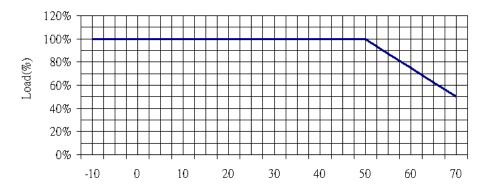
* These are stress ratings. Exposure of the devices to any of these conditions may adversely affect long term reliability. Proper operation under conditions other than the standard operating conditions is neither warranteed nor implied.

Astrodyne products are not authorized or warranteed for use as critical components in life support systems, equipment used in hazardous environments, nuclear controls systems, or other mission-critical applications.

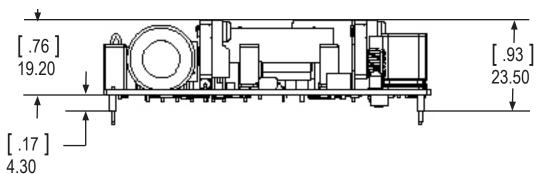


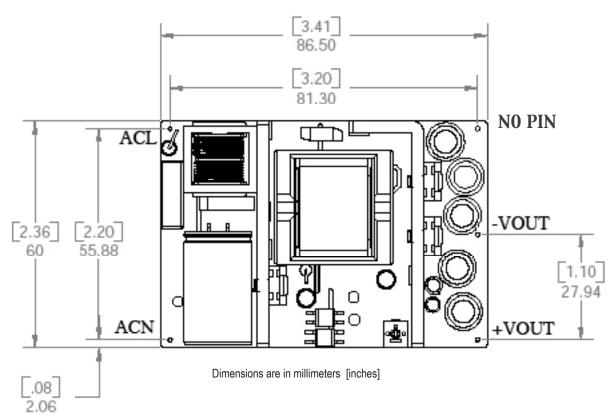
30W Ultraminiature Open Frame Switching Power Supplies

OUTPUT DERATING CURVE



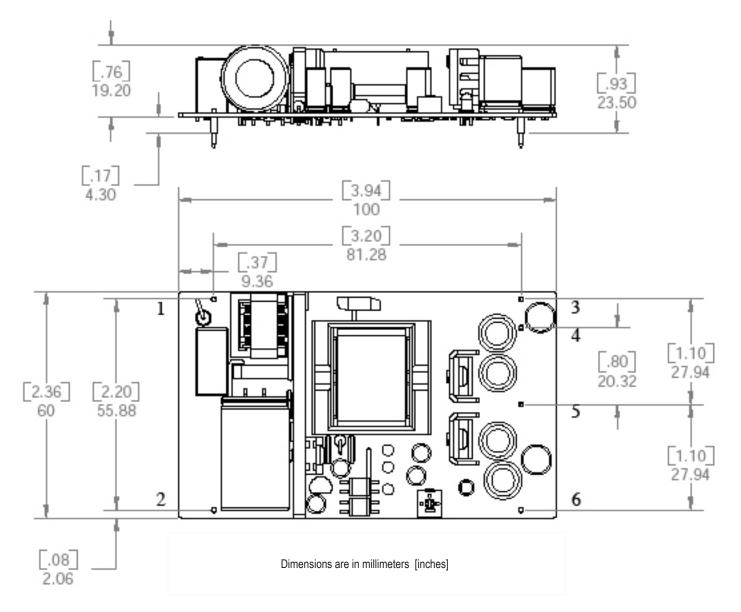
MECHANICAL DIMENSIONS - SINGLE





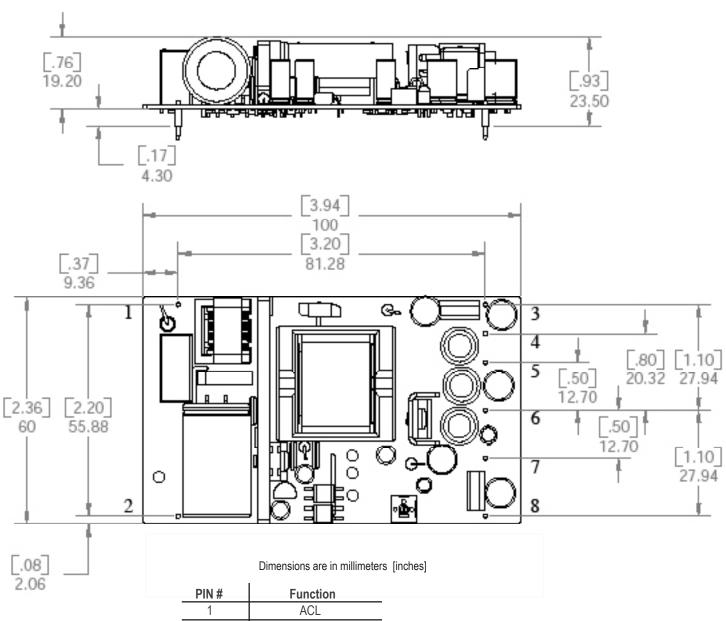
30W Ultraminiature Open Frame Switching Power Supplies

MECHANICAL DIMENSIONS - DUAL



PIN#	EFM-0306~0307	EFM-0308
1	ACL	ACL
2	ACN	ACN
3	- V out	RETURN
4	NO PIN	NO PIN
5	COMMON	+5 V out
6	+ V out	+12 V out

MECHANICAL DIMENSIONS - TRIPLE



2 ACN
3 - V out
4 NO PIN
5 +5 V RETURN
6 COMMON
7 +5 V
8 + V out

WWW.ASTRODYNE.COM